

APPENDIX IX


*** TAT PICTURES FOR MEASURING nAch

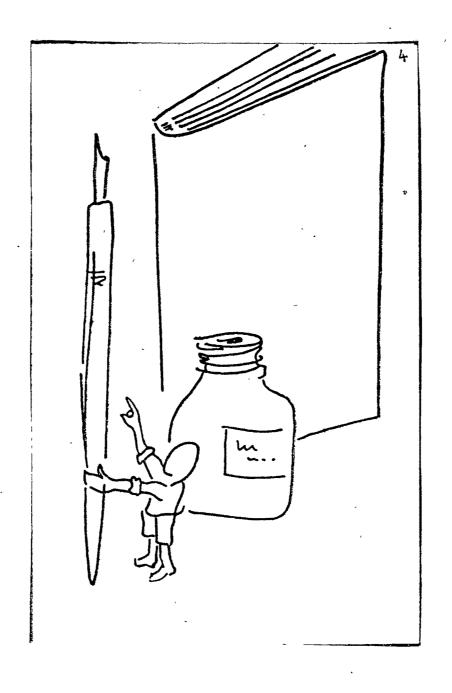
The Six pictures used to measure need achievement are listed below:

Picture No.		Description of the Cue
1	:	A doctor and a patient
2	:	A boy learning 'Tabala' from his teacher
3	:	A boy sitting on a cot reading a book
4	:	A boy with a note-book, an ink-pot and a pen.
5	:	A group of boys playing cricket
6	•	A boy painting a picture.









-

