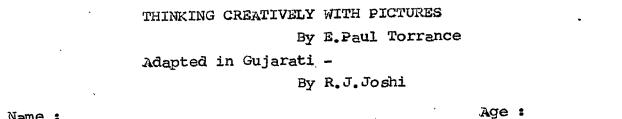

:511:

APPENDIX -III





All rights reserved.

-: २ :-

પ્રવૃત્તિ-૧ ચિદ્રશ્યના

CTIVITY I : PICTURE CONSTRUCTION : Below is a piece of coloured paper in the form of a curved shape. Think of a picture or an object which you can draw with this piece of paper as a part. On the back of these shapes you will find a thin layer of paper that can be peeled away. Look, Now you can stick your coloured shape wherever you want it to make the picture you have in mind. Stick yours on the next page where you want it and press down on it. Then add lines with your pencil or crayon to make your picture.

Try to think of a picture that no one else will think of. Keep adding new ideas to your first idea to make it tell as interesting and as exciting a story as you can.


When you have completed your picture, think up a name or title for it and write it at the bottom of the page in the space provided. Make your title as clever and unusual as possible. Use it to help tell your story.

નમારુ -શ્રાઇ

i ziyi : પ્રવૃત્તિ - ર ચિત્રપૂર્તિ :

-: 3 :-

ACTIVITY 2 : PICTURE COMPLETION: By adding lines to the incomplete figures on this and the next page, you can sketch some interesting objects or pictures. Again, try to think of some picture or object that no one else will think of. Try to make it tell as complete and as interesting and a story as you can by adding to and building up your first idea. Make up an interesting title for each of your drawings and write it at the bottom of each block next to the number of the figure.




.

E.



પ્રવૃત્તિ-૩ વર્તુલો

ACTIVITY 3 : CIRCLES : In ten minutes see how many objects or pictures you can make from the circles below and on the next page. The circles should be the main part of whatever you make. With pencil or crayon to the circles to complete your picture. You can place marks inside the circles, outside the circles, or both inside and outside the circles wherever you want to in order to make your picture. Try to think of things that no one will think of. Make as many different pictures or objects as you can and put as many ideas as you can in each one. Make them tell as complete and as interesting a story as you can. Add names or titles below the objects.



,